OMRON TM Collaborative Robots

omeon





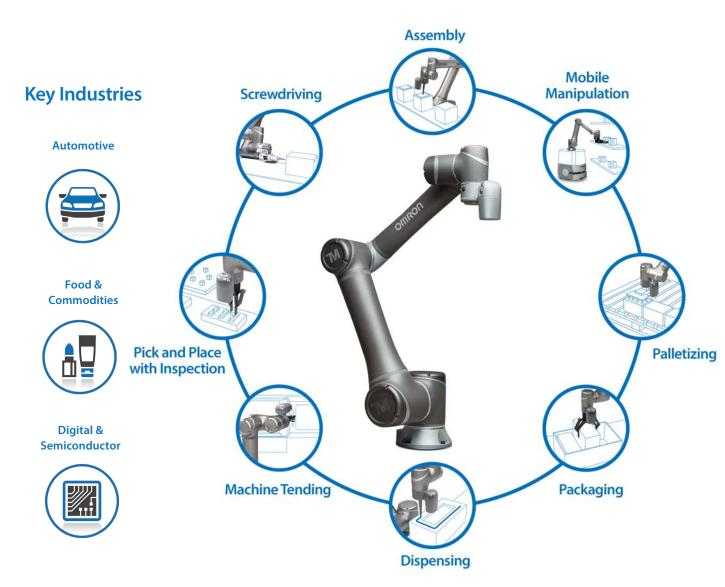
OMRON TM Collaborative Robots

OMRON's line-up of collaborative robots include a variety of models to guarantee the right reach and payload for different applications, including mobile robot compatible (DC) versions.



Key Industries & Applications

OMRON TM Collaborative Robots are designed for a wide variety of applications in a number of industries.



Assembly:

Our cobots can improve throughput and consistency of repetitive or complex assembly tasks including part joining, insertion, tool changing, and working alongside people.

Mobile Manipulation:

Mounting an OMRON TM cobot onto an OMRON LD mobile robot, this robotics solution automates not only transportation of goods but also complicated picking operations.

Palletizing:

Our space-saving cobots can streamline end-of-line case stacking onto a pallet. With the Operator Platform, users can build their own palletizing software with a customized interface. OMRON also provides a built-in palletizing wizard in the Operator Platform.

Packaging/Pick and Place with Inspection:

With built-in vision and lighting, our cobots can inspect, sort and pick up products from a conveyor belt before putting them into cases. Customers can quickly adapt production lines to new products or seasonal models.

Machine Tending:

A cobot can be used to tend CNC machines, injection molding machines, stamping and punch pressers, grinding, and cutting machines, relieving workers from repetitive and dangerous work.

Screwdriving:

Our cobots add precision and consistency to your screwdriving and parts fastening applications. A complete ready-to-use solution is provided with a screwdriving kit and pneumatic control box.

Dispensing:

Our cobots add flexibility, efficiency, and freedom to gluing, sealing, painting and other dispensing tasks. Users can record the path using the hand guide and any complex paths can be deployed within minutes.

Easy to Use

With graphical programming, hand guiding, and intelligent vision, OMRON TM cobots are designed to be easy and intuitive. Customers can set up simple applications in just a few minutes.

Hand Guide

Hand guide mode allows users to easily set points and assign tasks to the robot. With buttons built into the cobot arm, users can guide the robot into position and automatically record the position in the software.



ISO/TS 15066 Oriented Safety Settings

Our unique patented "body region safety settings" have preset safety parameter values, based on TS 15066 and robot kinematics. There is no need to understand complicated safety calculations to set up a safe application.

Intelligent Vision

Our built-in vision system allows for quick setup of pickand-place tasks, with the help of easy hand guiding and landmark positioning.



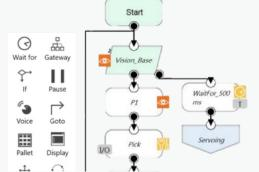
Landmark

A landmark is a physical object that can be recognized by the robot's built-in camera, and acts as a beacon to help the robot navigate. The robot uses a Landmark as a reference point so it can better locate objects within the workspace. During high-mix, low-volume production with quick changeovers, customers can redeploy the robot without spending time to recalibrate the vision system.

Graphical Programming

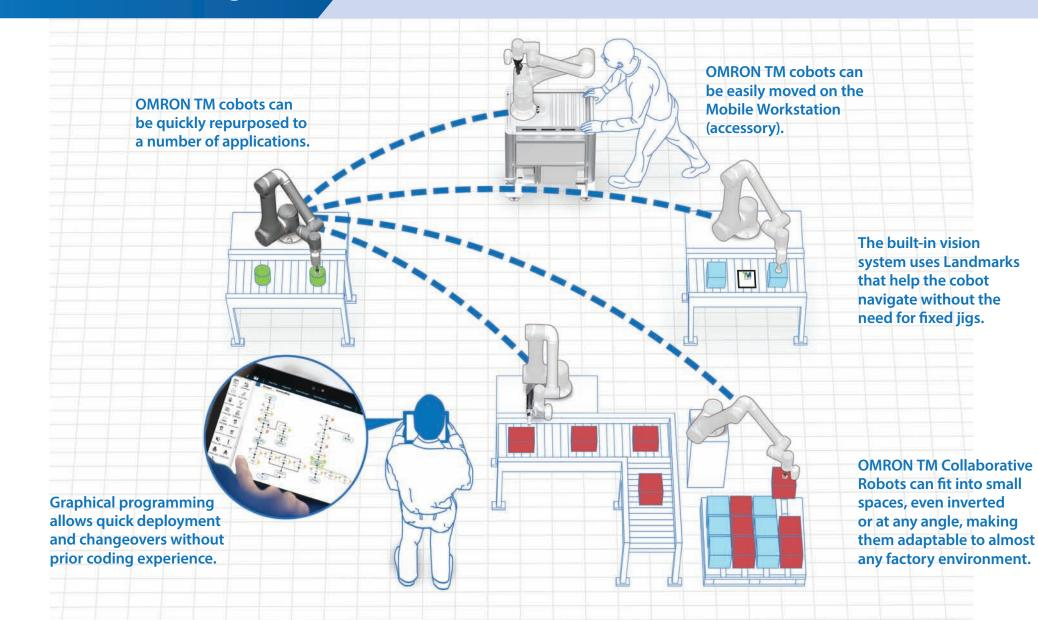
Our innovative programming allows users to automate a task with flow-based software, creating full workflows with a click-and-drag method in TMflow. Via Operator Platform, building an application software layout is very intuitive by drag and drop visual elements, no need for trial and error via complex coding.





Designed for Flexible Manufacturing

OMRON TM Collaborative Robots are designed to be easily redeployed to different tasks and applications, making production as flexible as needed.



Global Network

For decades, OMRON safety services have been the partner of choice of global brands and machine manufactures in automotive, food and beverage, consumer electronics and cosmetics industries. Our expertise in industrial, mobile, and collaborative robotics combined with 85+ years of experience in industrial automation gives us unparalleled expertise in safety.

Risk Assessment Service

OMRON's Risk Assessment Service helps customers mitigate potential safety hazards before deploying a robotics solution. Our functional safety engineers bring unrivaled expertise to work with customers onsite, to identify relevant standards and requirements for human-machine interaction.


We offer:

- Support with process analysis, identification of application use cases, tasks, and potential collision points.
- Risk, compliance, and conformity assessment according to latest industry standards.
- Risk reduction strategies with a focus on shared human-robot workspace and end-effector design.





Anatomy of OMRON TM Cobot



7

VISION button teaches vision tasks and task sequences

1

2

5

6

7



3 FREE button allows hands-on teaching



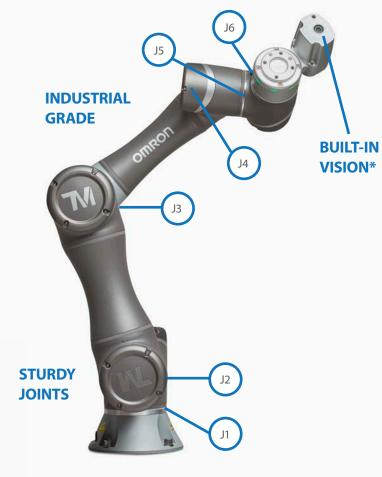
Indicator light ring shows robot status

Digital I/O port

Built-in camera with integrated light







*No-camera version is available on request.

Built-In Vision

The integrated vision system is the biggest advantage of OMRON TM cobots. It is designed for industrial grade pattern recognition, object positioning, and feature identification. Users can set up vision tasks for immediate deployment without going through complex steps of integrating external cameras or lighting equipment.



Operator Platform

Expand your flexibility to build complex applications with OMRON's TM Collaborative Robot Operator Platform.

OMRON has introduced the Operator Platform to provide a unique application software suite with an expanded range of features

The Operator Platform checks off all the boxes with its smart drag and drop UI builder, integrated wizards, virtual workspaces and more. The Operator Platform is designed for those with limited know-how to address complex applications.

Key features:

- Built-in palletizing wizard and simulation to optimize different palletizing strategies.
- Smart drag-and-drop UI builder uses keyboard shortcuts to create a customized application setup.
- Generate virtual workspaces for your robot with obstacle detection and import CAD models for collision detection.
- Scripting language for process management and system changeover.



The most innovative software yet

The Operator Platform allows for quick changeover and productivity. Its comprehensive application software not only allows flexibility but it's completely customizable. This complete solution software allows you to build your own customized UI based on your company's needs.





Do more with less

OMRON is guaranteed to be your one stop partner in automation and robotics technology. Whether you're looking to improve your process, boost productivity, or expand your program capability, OMRON's TM Operator Platform enables you to do more with less equipment for a wide range of cobot applications.





Plug & Play

OMRON has partnered with a select number of companies to offer a wide variety of peripherals that quickly and easily integrate with our cobots, allowing for a faster deployment and return on investment. They are collectively referred to as Plug & Play devices and software, designed to serve a broad range of customer applications and meet the highest testing standards of OMRON.

Plug & Play Categories 2-Fingers Screwdriving GRIPPERS **APPLICATIONS** Vacuum 2D Vision **3-Fingers** Force Sensing Magnet Gripper 3D Bin Picking EtherCAT I/O Expansion Simulation Software CONNECTIVITY OTHERS Modbus to Cable **PROFINET Gateway** Management



Plug & Play Kits

All products come as a ready-to-use kit for easy installation.

Food Grade Grease Cobot

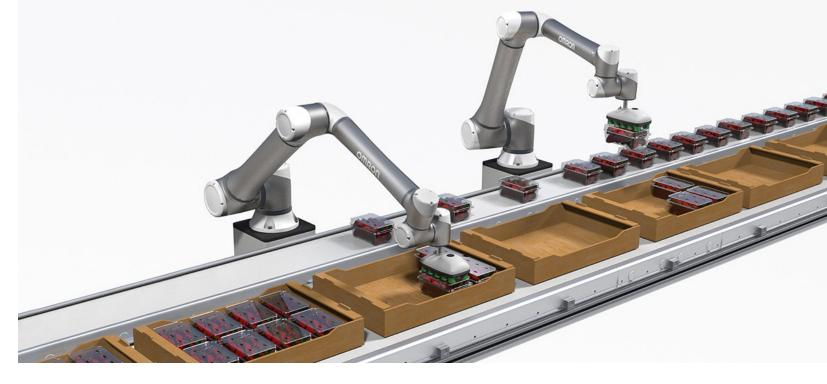
OMRON introduces the TM Collaborative Robot – Food Grade Grease (FGG), our advanced solution to prevent potential food contamination from oil leakage. The OMRON TM Cobot - FGG allows customers to expand their material-handling possibilities and operate freely in a selected food-handling, packaging, and palletizing environment. Our collaborative robot family is designed for various applications and now provides a worry-free process by eliminating product waste and creating a more sanitary workplace.

Food-grade lubricants are a must

These specially formulated lubricants are designed to meet the stringent requirements of the food industry. Not only is the food-grade grease tasteless and odorless, but it's resistant to plastics and other common packaging materials. In addition, OMRON's lineup of FGG collaborative robots includes a variety of models to guarantee the right reach and payload for different applications, including the fieldbus version with Profinet and EtherNet/IP options.

A safe and contamination-free environment

OMRON offers exceptionally low contamination levels due to the included food-grade grease (FGG) as a special offer, allowing the OMRON TM Cobot to be used in environments with incidental food contamination risk. When using food-grade lubricants, customers can easily handle food materials while meeting safety regulations. Our unit design is ISO 10218-1 (including TS 15066) and ISO 13849-1.



More flexibility and productivity than ever.

Quality is never sacrificed when it comes to productivity due to accurate automation that can reduce waste. The cobot can seamlessly handle delicate food products with an extensive range of grippers. Cobots not only work sideby-side with human workers but have now met the strict food contamination requirements when it comes to the food and beverage industry, allowing more flexibility. *This is not a FDA certified food grade robot and works only for the selected food related application. End user must evaluate the installed environment and perform a comprehensive risk assessment.

Mobile Manipulator

More manufacturers are exploring mobile manipulator solutions to combine the benefits of collaborative robotics with autonomous mobile robotics, so they can deploy the most agile solution into their factories. With our extensive experience in industrial automation, both mobile and collaborative robots, OMRON is uniquely capable of providing a complete mobile manipulation solution. The whole manipulator can be built with OMRON products, with the best performance in the market.

By mounting an OMRON TM collaborative robot arm onto an OMRON LD series autonomous mobile robot, this mobile manipulator is capable of picking up a product and carrying it to different locations. It greatly reduces human error associated with transporting high-value products, as well as human contamination associated with products such as wafer FOUP. Working as a standalone platform or in a fleet, this solution adds traceability to your production and increases efficiency.

OMRON's mobile manipulator solution provides the easiest integration, and offers the most stable performance and longest battery life in the market. Our collaborative robot models adhere to SEMI S2 standards. OMRON's local application engineering team can provide guidance on how to optimally integrate our mobile and cobot offerings.


The solution is ideal for:

- Material transportation of high-value products (e.g., semiconductor wafers, jewelry, biological samples)
- Picking boxes of assembled parts and delivering to inspection station
- Machine tending and tool changing at multiple stations
- Random spot checking, such as identifying cracks of paint imperfection on moving products



Flexible Feeding

OMRON's flexible feeding solution provides a compact and cost-effective system for automated assembly. The full solution includes: an OMRON cobot, an OMRON Microscan smart camera, and an OMRON AnyFeeder.



The solution is ideal for flexible feeding applications requiring vision systems to identify the location, orientation, and shape of different parts, where occasional human interaction might be needed.

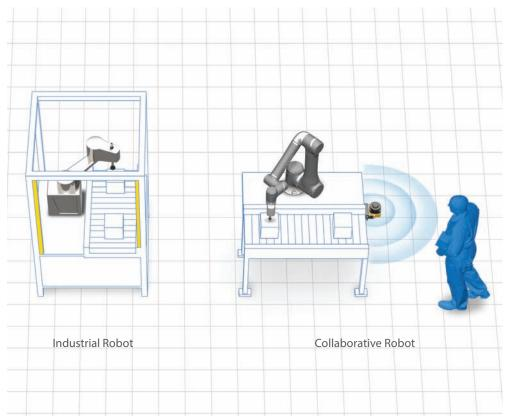
- Simplifies consolidation of compact feeding systems by incorporating integrated vision
- Safe collaboration with humans during feeding and assembly processes
- All cobot and AnyFeeder models are compatible with the solution

1: OMRON's AnyFeeder is an advanced and flexible bulk parts feeder with storage to hold components of various shapes and materials.

2: OMRON's MicroHAWK platform offers the most advanced machine vision capability on the world's smallest smart cameras. MicroHAWK cameras are fully-integrated with optics, processors, and lighting to take on any inspection task.

Choosing Cobots vs. Industrial Robot

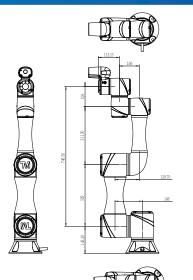
OMRON TM Collaborative Robots change the way in which traditional factories work. Physical cages are no longer needed. Designed for highmix, low-volume production at a speed comparable to human workers, OMRON TM cobots can work in harmony with humans.



Traditional Indu	strial Robots	OMRON Cobots			
Safety	Needs a physical barrier, such as a fence or cage, to ensure safety.	Designed to be inherently safe but may need safety sensors to ensure that the application is safe (e.g. OMRON safety laser scanner) based on risk assessment. Typically does not need physical barrier if working in collaborative mode. Software safety setting is easy with graphical user interface.			
Workspace	Separated from human workspace.	Can be shared with people.			
Footprint	Large	Small			
Flexibility	No. Fixed to one location and works on dedicated task.	Yes. Can be moved between locations during the day to work on different tasks. Built-in camera and Landmark positioning enable quick relocation.			
Programming	Difficult. Requires skill and training.	Easy. Can be done with minimal training.			
Setup	Requires advanced skills and is time-consuming.	Quick and easy.			
Application	Fit for mass production at high speeds.	Fit for high-mix, low-volume production at a speed comparable to human workers. Can be used at high speeds with safety measures.			
Cycle Time (Pick & Place)	Down to seconds	Over 5 seconds			
Speed of Process (Path)	Below 8.2 m/s	Below 1.4 m/s			
Repeatability	+/- 0.02 mm	+/- 0.05 mm for TM5 +/- 0.1 mm for TM12 and TM14			
Environment	IP requirements above IP54	IP54 (robot arm), IP32 (control box)			
Process Complexity	Can be complex	Should be simple			

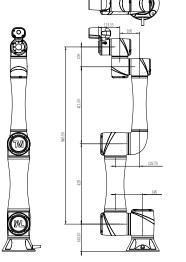
SECTION 6: TECHNICAL SPECS

Technical Data TM5



TM5-700

TM5-900



*no-camera version available on request	
---	--

TM5 Spe	cifications									
Product Name		TM5-700		TM5X-700		TM5-900		TM5X-900		
Power Source		AC	DC	AC	DC	AC	DC	AC	DC	
Veight (kg)		22.1		21.8		22.6		22.3		
Controller Weigl	ht (kg)	13.5	14.5	13.5	14.5	13.5	14.5	13.5 14.5		
Max Payload (kg)		6				4				
Reach (mm)		700				900	900			
Mounting		Wall, Table, Ceiling								
Typical Speed (m/s)		1.1				1.4				
Joint Range	Joint 1	+/- 270°		+/- 360°		+/- 270°		+/- 360°		
	Joint 2,4,5	+/- 180°		+/- 360°		±+/- 180°		+/- 360°		
	Joint 3	+/- 155°								
	Joint 6	+/- 270°		+/- 360°		+/- 270°		+/- 360°		
	Joint 1,2,3	180°/s								
Joint Speeds Joint 4,5,6		225°/s								
Repeatability (m	ım)	+/- 0.05								
IP		IP54 (robot arm), IP32 (control box), IP40 (robot stick)								
Cleanroom Class		ISO Class 5								
Operating Temperature & Humidity		0 to 50°C, 85% max. (with no condensation)								
Storage Temperature & Humidity		-20 to 60°C, 75% max. (with no condensation)								
Operating & Storage Environment		No corrosive gases or exposure to water-soluble cutting oil.*								
Motor Power Supply		100-240 VAC, 50-60 Hz	22-60 VDC	100-240 VAC, 50-60 Hz	22-60 VDC	100-240 VAC, 50-60 Hz	22-60 VDC	100-240 VAC, 50-60 Hz	22-60 VD0	
Robot Arm Cable	e Length	3m/12m	1.5m	3m/12m	1.5m	3m/12m	1.5m	3m/12m	1.5m	
	Control Box	Digital In: 16 Digital Out: 16 Analogue In: 2 Analogue Out: 1								
/O Ports	Tool	Digital In: 4 Dig	gital Out: 4 Anal	ogue In: 1 Analo	gue Out: 0					
/O Interface		COM: 3, HDMI: 1, LAN: 3, USB2.0: 4, USB3.0: 2								
Communication		RS232, Ethernet (master), Modbus TCP/RTU (master & slave)								
I/O Power Supply		24 VDC 1.5 A (control box and tool)								
Programming Environment		TMflow, flowchart based								
Integrated Camera Available		5M pixels, colour								
SEMI S2 Certified	d* Available	No	Yes	No	Yes	No	Yes	No	Yes	
Fieldbus Available		EtherNet/IP, PR	OFINET*							

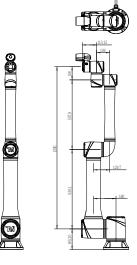
* SEMI (Semiconductor Equipment and Materials International) is the central global network of manufacturers of micro and nano electronics that issues safety guidelines. SEMI S2 is the most well-known standard in semiconductor manufacturing equipment for Environmental, Health, and Safety (EHS). * A fieldbus upgrade is available for HW3.2 robots with TMflow v1.80 or higher. Contact your local OMRON representative for more information. The fieldbus option is not available for

SEMI S2 certified robots.

* If water-soluble cutting oil is present, use a protective sleeve to prevent damage to the robot housing.

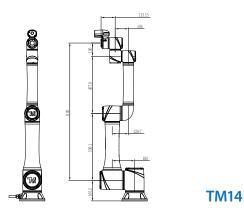
SECTION 6: TECHNICAL SPECS

Technical Data TM12/14





TM12



*no-camera version available on request.

	Specificatio									
Product Name		TM12		TM12X		TM14		TM14X		
Power Source		AC	DC	AC	DC	AC	DC	AC	DC	
eight (kg)		32.8		32.25		32.5		32.2		
Controller Weigh	ıt (kg)	13.8 14.5		13.8	14.5	13.8	14.5	13.8	14.5	
Max Payload (kg)		12 14								
Reach (mm) 1300 1100										
Mounting		Wall, Table, Ceiling								
ypical Speed (m	/s)	1.3				1.1				
	Joint 1	+/- 270°		+/- 360°		+/- 270°		+/- 360°		
Joint Range	Joint 2,4,5	+/- 180°		+/- 360°		±+/- 180°		+/- 360°		
	Joint 3	+/- 166°								
	Joint 6	+/- 270°		+/- 360°		+/- 270°		+/- 360°	+/- 360°	
	Joint 1,2	120°/s								
the constant	Joint 3	180°/s								
oint Speeds	Joint 4,5	180°/s				150°/s				
	Joint 6	180°/s								
epeatability (m	m)	+/- 0.1								
)		IP54 (robot arm), IP32 (control box), IP40 (robot stick)								
leanroom Class		ISO Class 5								
Operating Temperature & Humidity		0 to 50°C, 85% max. (with no condensation)								
Storage Temperature & Humidity		-20 to 60°C, 75% max. (with no condensation)								
Operating & Storage Environment		No corrosive gases or exposure to water-soluble cutting oil.*								
Motor Power Supply		100-240 VAC, 50-60 Hz	22-60 VDC	100-240 VAC, 50-60 Hz	22-60 VDC	100-240 VAC, 50-60 Hz	22-60 VDC	100-240 VAC, 50-60 Hz	22-60 VD0	
lobot Arm Cable	Length	3m/12m	1.5m	3m/12m	1.5m	3m/12m	1.5m	3m/12m	1.5m	
O Ports	Control Box	Digital In: 16 Digital Out: 16 Analogue In: 2 Analogue Out: 1								
O POILS	ТооІ	Digital In: 4 Dig	gital Out: 4 Anal	ogue In: 1 Analo	gue Out: 0					
O Interface		COM: 3, HDMI: 1, LAN: 3, USB2.0: 4, USB3.0: 2								
ommunication		RS232, Ethernet (master), Modbus TCP/RTU (master & slave)								
I/O Power Supply		24 VDC 1.5 A (control box and tool)								
rogramming En	vironment	TMflow, flowch	art based							
Integrated Camera Available		5M pixels, colour								
EMI S2 Certified	* Available	No	Yes	No	Yes	No	Yes	No	Yes	
Fieldbus Available		EtherNet/IP, PROFINET*								

* SEMI (Semiconductor Equipment and Materials International) is the central global network of manufacturers of micro and nano electronics that issues safety guidelines. SEMI S2 is the most well-known standard in semiconductor manufacturing equipment for Environmental, Health, and Safety (EHS).

* A fieldbus upgrade is available for HW3.2 robots with TMflow v1.80 or higher. Contact your local OMRON representative for more information. The fieldbus option is not available for SEMI S2 certified robots.

* If water-soluble cutting oil is present, use a protective sleeve to prevent damage to the robot housing.



OMRON Corporation Industrial Automation Company Authorized Distributor: Kyoto, JAPAN Contact: www.ia.omron.com **Regional Headquarters** OMRON EUROPE B.V. Wegalaan 67-69, 2132 JD Hoofddorp OMRON ELECTRONICS LLC 2895 Greenspoint Parkway, Suite 200 Hoffman Estates, The Netherlands Tel: (31)2356-81-300/Fax: (31)2356-81-388 IL 60169 U.S.A. Tel: (1) 847-843-7900/Fax: (1) 847-843-7787 OMRON ASIA PACIFIC PTE. LTD. 438B Alexandra Road, #08-01/02 Alexandra Technopark, Singapore 119968 Tel: (65) 6835-3011/Fax: (65) 6835-2711 OMRON ADEPT TECHNOLOGIES, INC. 4550 Norris Canyon Road, Suite 150, San Ramon, CA 94583 U.S.A. Tel: (1) 925-245-3400/Fax: (1) 925-960-0590 © OMRON Corporation 2018-2022 All Rights Reserved. In the interest of product improvement, OMRON (CHINA) CO., LTD. Room 2211, Bank of China Tower, 200 Yin Cheng Zhong Road, PuDong New Area, Shanghai, 200120, China Tel: (86) 21-5037-2222/Fax: (86) 21-5037-2200 specifications are subject to change without notice. CSM_2_1 Cat. No. 1836-E-04 0322 (1018)





